





J.P. Morgan Auto Conference

August 10, 2023

"Driving Customer Satisfaction and Technology Leadership"





















Safe Harbor Statement

Certain statements and projections contained in this presentation are, by their nature, forward-looking within the meaning of the Private Securities Litigation Reform Act of 1995. These forward-looking statements are based on our current expectations, estimates and projections about our industry and business, management's beliefs, and certain assumptions made by us, all of which are subject to change. Forward-looking statements can often be identified by words such as "anticipates," "expects," "intends," "plans," "predicts," "believes," "seeks," "estimates," "may," "will," "should," "would," "could," "potential," "continue," "ongoing," similar expressions, and variations or negatives of these words. These forward-looking statements are not guarantees of future results and are subject to risks, uncertainties and assumptions that could cause our actual results to differ materially and adversely from those expressed in any forward-looking statement. Dana's Annual Report on Form 10-K, subsequent Quarterly Reports on Form 10-Q, recent Current Reports on Form 8-K, and other Securities and Exchange Commission filings discuss important risk factors that could affect our business, results of operations and financial condition. The forward-looking statements in this presentation speak only as of this date. Dana does not undertake any obligation to revise or update publicly any forward-looking statement for any reason.



Dana Snapshot

1904 year established

\$10.2 billion

2022 sales

88

manufacturing facilities

countries

42,000 employees globally

Last Updated: February 21, 2023



>140 ship-to countries







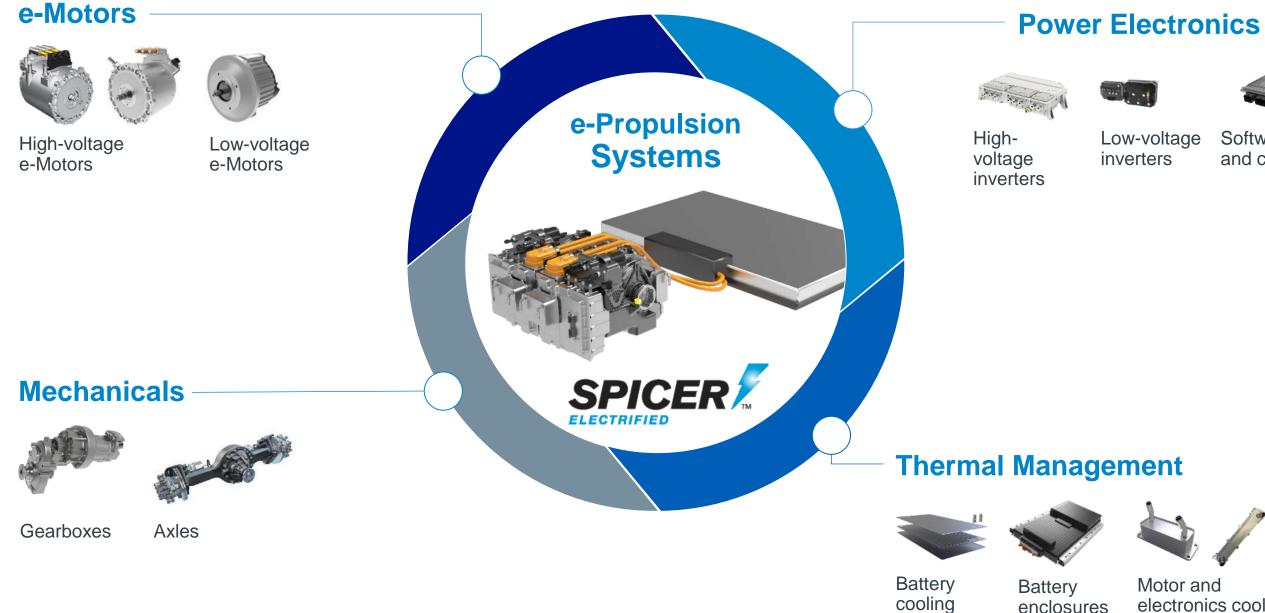
country network of technology centers



Customers across all major mobility markets are selecting Dana's EV solutions







Complete In-house e-Propulsion Systems Capability





Software and controls

electronics cooling

© 2023 Dana

5



Electric Light Truck for Major North American OEM

Rigid Beam e-Axle



Representative product image





e-Transmissions Across All Markets

Introducing e-Transmissions for Commercial Vehicle

Zero-6 e-Transmission









Off Highway



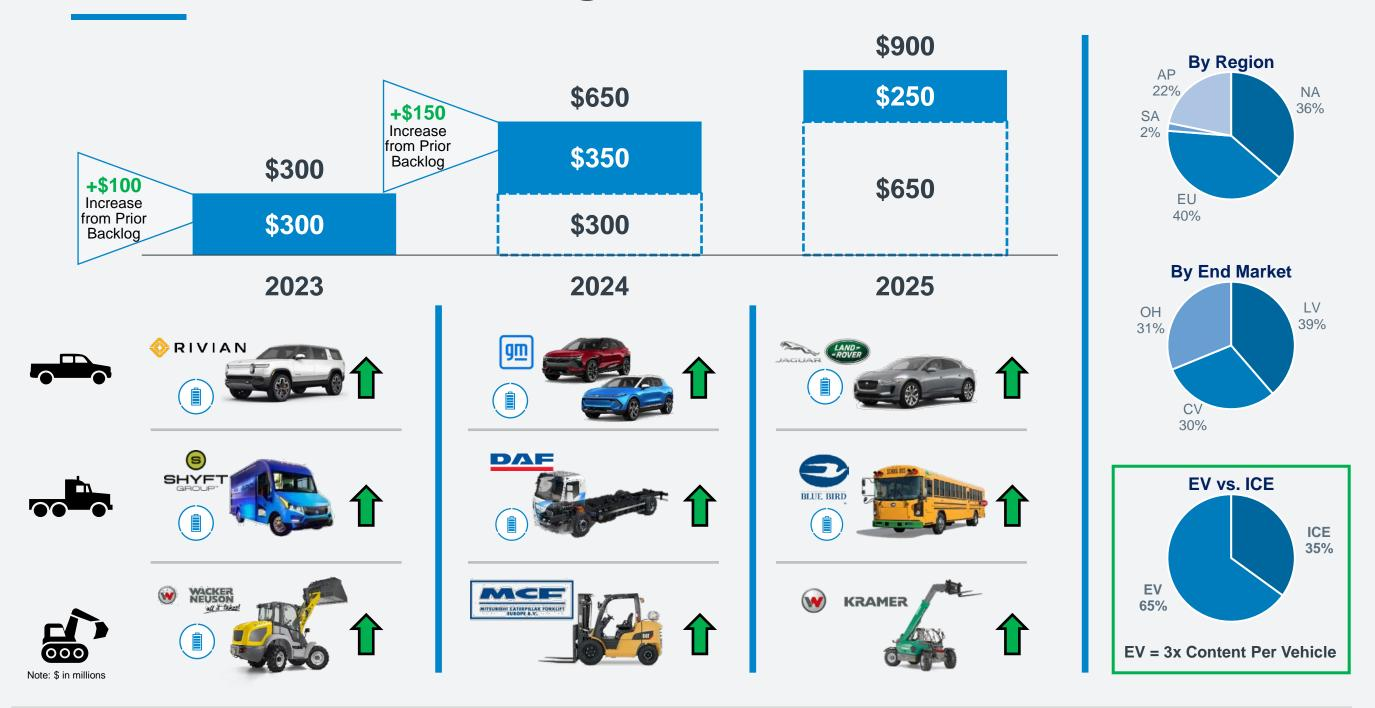
Commercial Vehicle







2023-2025 Sales Backlog: \$900 Million



Electrified vehicle programs now make up 65% of record new business backlog




© 2023 Dana

8

Operating Environment

Commodity Costs & Currency





- Steel moderating compared to 2022 - Expected to be profit tailwind
- Commodity recoveries normalizing
- Currencies headwinds moderating

Cost Inflation & Operations



- Cost inflation continues:
 - COLAs driving labor costs higher
 - Higher energy costs in Europe
- Pricing actions muting inflation impact
- Sequential improvement in customer production volatility seen late in Q2
- OEM customers are indicating that their supply chains are improving

Market Demand & New Business



- Demand remains strong across all end markets; monitoring OEM labor risk
- Launches progressing very well
- battery cooling product sales in H2

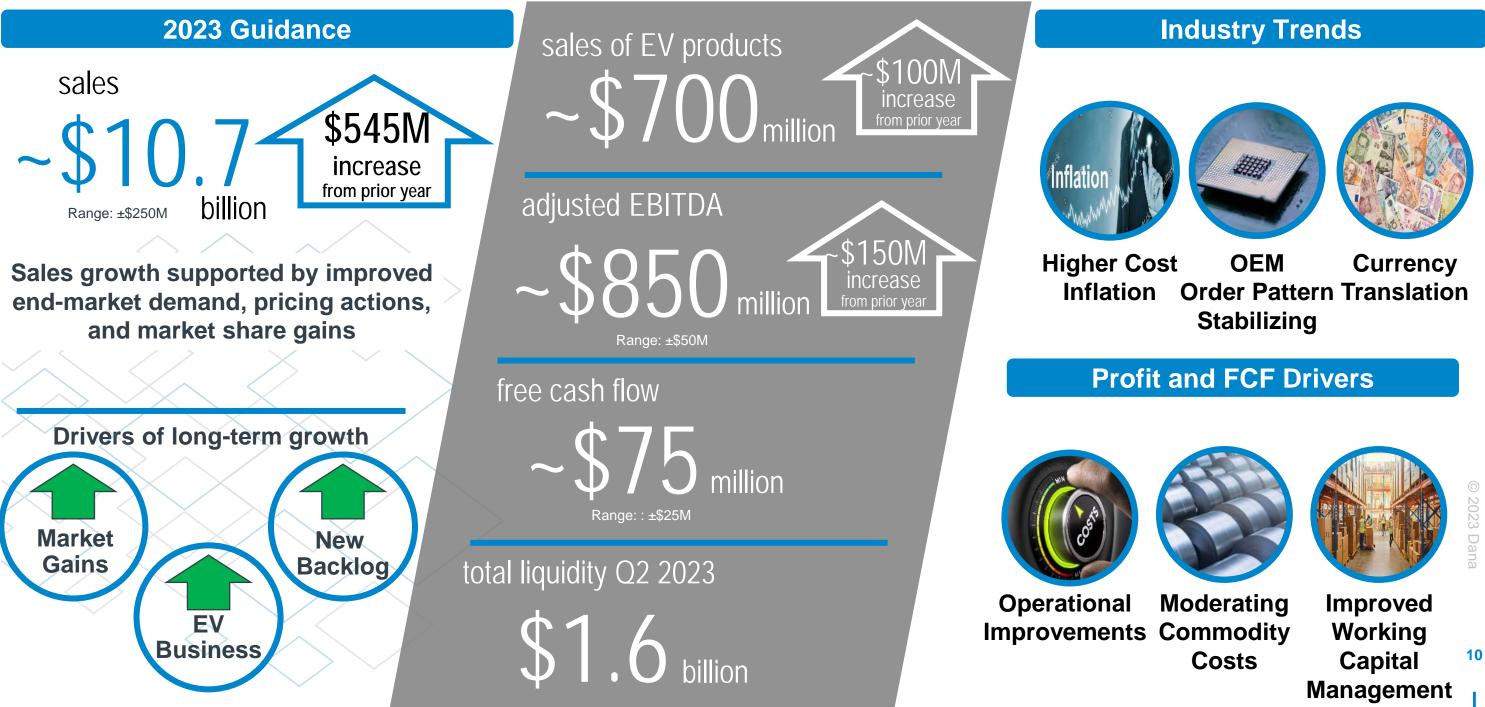
Customer production volatility decreasing, net inflation increasing in second half of year





Expecting higher EV volumes to benefit

Outlook



As presented in Q2 earnings release





People Finding A Better Way®

Global Scale & Financial Strength

Technologies for Tomorrow

Balanced Endmarket Presence

Complete Electric Product Portfolio

DANA



A THE ARE AN A

Non-GAAP Financial Information

Adjusted EBITDA is a non-GAAP financial measure which we have defined as net income (loss) before interest, income taxes, depreciation, amortization, equity grant expense, restructuring expense, non-service cost components of pension and other postretirement benefit costs and other adjustments not related to our core operations (gain/loss on debt extinguishment, pension settlements, divestitures, impairment, etc.). Adjusted EBITDA is a measure of our ability to maintain and continue to invest in our operations and provide shareholder returns. We use adjusted EBITDA in assessing the effectiveness of our business strategies, evaluating and pricing potential acquisitions and as a factor in making incentive compensation decisions. In addition to its use by management, we also believe adjusted EBITDA is a measure widely used by securities analysts, investors and others to evaluate financial performance of our company relative to other Tier 1 automotive suppliers. Adjusted EBITDA should not be considered a substitute for earnings (loss) before income taxes, net income (loss) or other results reported in accordance with GAAP. Adjusted EBITDA may not be comparable to similarly titled measures reported by other companies.

Adjusted net income (loss) attributable to the parent company is a non-GAAP financial measure which we have defined as net income (loss) attributable to the parent company, excluding any discrete income tax items, restructuring charges, amortization expense and other adjustments not related to our core operations (as used in adjusted EBITDA), net of any associated income tax effects. This measure is considered useful for purposes of providing investors, analysts and other interested parties with an indicator of ongoing financial performance that provides enhanced comparability to net income attributable to the parent company reported by other companies. Adjusted net income (loss) attributable to the parent company is neither intended to represent nor be an alternative measure to net income (loss) attributable to the parent company reported in accordance with GAAP.

Diluted adjusted EPS is a non-GAAP financial measure which we have defined as adjusted net income (loss) attributable to the parent company divided by adjusted diluted shares. We define adjusted diluted shares as determined in accordance with GAAP based on adjusted net income (loss) attributable to the parent company. This measure is considered useful for purposes of providing investors, analysts and other interested parties with an indicator of ongoing financial performance that provides enhanced comparability to EPS reported by other companies. Diluted adjusted EPS is neither intended to represent nor be an alternative measure to diluted EPS reported in accordance with GAAP.

Free cash flow is a non-GAAP financial measure which we have defined as net cash provided by (used in) operating activities less purchases of property, plant and equipment. We believe free cash flow is useful to investors in evaluating the operational cash flow of the company inclusive of the spending required to maintain the operations. Free cash flow is not intended to represent nor be an alternative to the measure of net cash provided by (used in) operating activities reported in accordance with GAAP. Free cash flow may not be comparable to similarly titled measures reported by other companies.

The accompanying financial information provides reconciliations of adjusted EBITDA, diluted adjusted EPS and free cash flow to the most directly comparable financial measures calculated and presented in accordance with GAAP. We have not provided a reconciliation of our adjusted EBITDA and diluted adjusted EPS outlook to the most comparable GAAP measures of net income (loss) and diluted EPS. Providing net income (loss) and diluted EPS guidance is potentially misleading and not practical given the difficulty of projecting event driven transactional and other non-core operating items that are included in net income (loss) and diluted EPS, including restructuring actions, asset impairments and certain income tax adjustments. The accompanying reconciliations of these non-GAAP measures with the most comparable GAAP measures for the historical periods presented are indicative of the reconciliations that will be prepared upon completion of the periods covered by the non-GAAP guidance.

